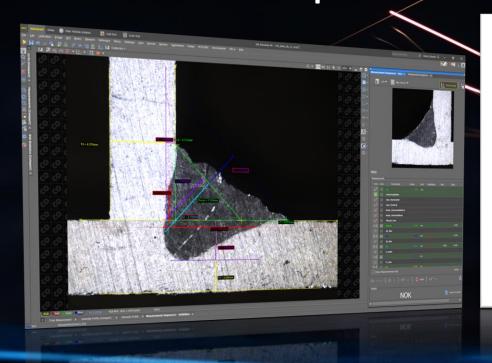


# Measurement Sequencer





Discover more about the complete solution for weld measurement



#### Automated measurement definitions

E.g. predefined ISO 5187 Fillet & Butt welds and custom-defined recipes

Guided measurement perfect for mitigating user errors

No more forgotten steps and missing measurements in your reports

## Guiding Scheme for measurement drawings

- Follow guidelines shown on scheme and tips for convenient, easy and flawless measurements
- Aim and click to place measurements
- Mitigate forgotten steps during long procedures
- Text to speech guide



- ISO 5187 Butt weld
- ISO 5187 Fillet weld
- Hardness by Brinell
- Hardness by Knoop
- Hardness by Vickers
- Plate Pole Weld
- Spot Weld
- Lap Weld
- Fillet Weld
- User-defined measurement definitions






# Report

- Complete report including image with geometrical drawings
- Measurement table with limits and validations
- Global Result indication
- Export into PDF, RTF or MS Excel templates
- Image export in TIF,JP2, BMP, JPG
- Define custom report for your definitions

#### Fillet Weld Measurement Report

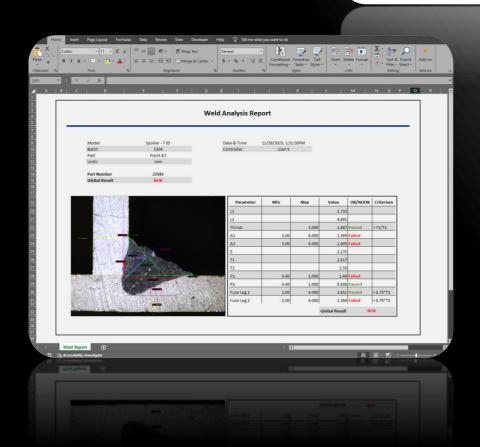
Operator: Martin.Zahalka

Date and Time: 12/14/2023, 2:04:35 PM



Value	Unit	Validation	Min	Max
2.684	mm		-	-
1.887	mm	Passed	-	3.000
1.369	mm	Failed	-	0.600
2.609	mm	Failed	3.000	6.000
2.175	mm		-	-:
	mm		-	- 0
2.590	mm		-	-0
1.440	mm	Failed	0.400	1.000
0.438	mm	Passed	0.400	1.000
3.651	mm	Passed	2.000	4.000
1.384	mm	Failed	2.000	4.000
	2 684 1 887 1 369 2 609 2 175 2 617 2 500 1 440 0 438 3 651	Value Unit Unit 1.85 mm 1.85 mm 1.389 mm 2.000 mm 2.175 mm 2.175 mm 2.175 mm 1.440 mm 1.440 mm 1.440 mm 1.438 mm 1.386 mm 1.386 mm 1.386 mm 1.386 mm	2.55 mm Passed 1.350 mm Passed 2.550 mm Falled 2.175 mm Falled 2.170 mm Falled 3.550 mm Falled 3.550 mm Passed 3.550 mm Passed	2 556 mm Passed - 1 300 mm Falled - 3 000 2 175 mm - 2 500 mm - 2

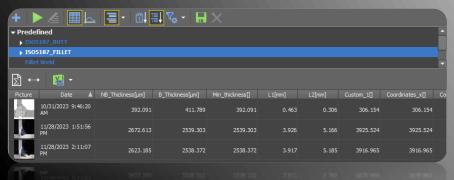
Global Result NOK



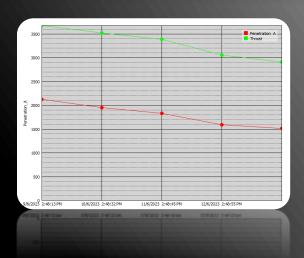


## Parameter control and its progress over time

- Image Organizer
  - Browse through all measured images and their results by clicking on any of the definitions



 Compare measured parameters and their progress over time using graphs



### Build and customize your own definition

- Create once, execute repeatedly
- Build without programming knowledge
- Complete geometrical options for various measurements
- Add hints for simple run execution
- Specify custom calculations, validations and limits (even using JavaScript)
- Load custom image for your guiding scheme
- Data including measured image as output





## Products required for this application

Module

Any of the software packages below

Measurement

Sequencer

Measurement Sequencer

Advanced Research

NIS-Elements Advanced Research

Optimized for advanced research applications. Nikon's flagship software package features fully automated image acquisition, advanced device control and powerful analysis and visualization tools

Br Basic Research

NIS-Elements Basic Research

Developed for standard research applications such as analysis and photo-documentation of fluorescent imaging, NIS-Elements BR features up to four-dimensional acquisition and advanced device control capabilities

Documentation

NIS-Elements D

Software package for photo-documentation. Includes basic measuring and reporting tools.

## Contact us

For more information about our solutions, please contact your local Nikon representative at

www.industry.nikon.com/

